

AAC 100 SERIES

The AAC 100 series is a continuation of the long-term collaboration between HAY and designer Hee Welling. Whilst retaining the fundamental idea shared by the AAC family, the 100 series is actually very different to its predecessors.

AAC 100 was developed to accommodate the changing landscape of our work environment and to meet a growing need for greater comfort in the workspace, where there has been a visible shift from traditional desk seating to more welcoming and flexible seating solutions. Inspired by the ample, sculpted curves of the About a Lounge, the AAC 100 series features a high backrest and generous seat that combines inviting aesthetics with a high level of comfort.

The AAC 100 series comprises variants with different quilting types, upholstery options, and interchangeable base types, making it a versatile and functional collection suited to a wide variety of domestic, office, and public settings.





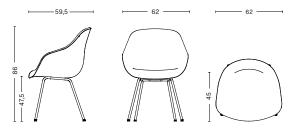












 $\label{eq:w62 x D59,5 x H86 cm}$ Seat height 47,5 cm, Seat depth 45 cm

MATERIALS

SHELL / 10 mm injection moulded polypropylene with 10% glass fibre. Full upholstered.

FOAM / 20-50 mm moulded polyurethane foam.

BASE / 4 legged base in Ø18 mm bent steel tube.

With plastic trumpet gliders / felt trumpet gliders optional.

TEST / ANSI Bifma X5.1 UK

BASE



FABRIC GROUPS

 $\label{eq:w62 x D59,5 x H86 cm}$ Seat height 47,5 cm, Seat depth 45 cm

MATERIALS

SHELL / 10 mm injection moulded polypropylene with 10% glass fibre. Full upholstered.

FOAM / 15 mm cut foam, 15 mm super soft cut foam and 40 mm wadding.

BASE / 4 legged base in Ø18 mm bent steel tube.

With plastic trumpet gliders / felt trumpet gliders optional.

TEST / ANSI Bifma X5.1 UK

BASE

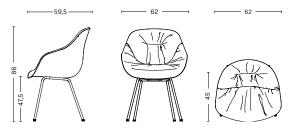






AAC 127 Soft Duo, front Olavi by HAY 16, back Black Silk SIL0842, black base AAC 127 Soft Duo, front Remix 373, back Dark Brown Silk SIL0329, black base

DIMENSIONS



W62 x D59,5 x H86 cm Seat height 47,5 cm, Seat depth 45 cm

MATERIALS

SHELL / 10 mm injection moulded polypropylene with 10% glass fibre. Full upholstered.

FOAM / 15 mm cut foam, 15 mm super soft cut foam and 40 mm wadding.

BASE / 4 legged base in Ø18 mm bent steel tube.

With plastic trumpet gliders / felt trumpet gliders optional.

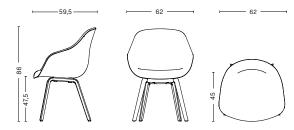
TEST / ANSI Bifma X5.1 UK

BASE









 $\label{eq:w62 x D59,5 x H86 cm}$ Seat height 47,5 cm, Seat depth 45 cm

MATERIALS

SHELL / 10 mm injection moulded polypropylene with 10% glass fibre. Full upholstered.

FOAM / 20-50 mm moulded polyurethane foam

BASE / Moulded plywood.

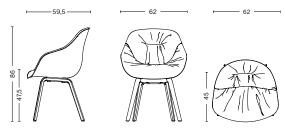
With standard gliders / felt gliders optional.

TEST / EN16139_L2 UK

BASE



FABRIC GROUPS



W62 x D59,5 x H86 cm Seat height 47,5 cm, Seat depth 45 cm

MATERIALS

SHELL / 10 mm injection moulded polypropylene with 10% glass fibre. Full upholstered.

FOAM / 15 mm cut foam, 15 mm super soft cut foam and 40 mm wadding.

BASE / Moulded plywood.

With standard gliders / felt gliders optional.

TEST / EN16139_L2 UK

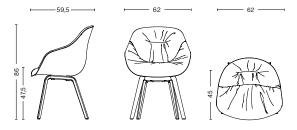
BASE



FABRIC GROUPS







W62 x D59,5 x H86 cm Seat height 47,5 cm, Seat depth 45 cm

MATERIALS

SHELL / 10 mm injection moulded polypropylene with 10% glass fibre. Full upholstered. FOAM / 15 mm cut foam, 15 mm super soft cut foam and 40 mm wadding. BASE / Moulded plywood. With standard gliders / felt gliders optional. TEST / EN16139_L2 UK

BASE



OAK



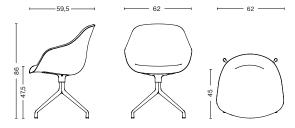




OAK







W62 x D59,5 x H86 cm Seat height 47,5 cm, Seat depth 45 cm

MATERIALS

SHELL / 10 mm injection moulded polypropylene with 10% glass fibre. Full upholstered.

FOAM / 20-50 mm moulded polyurethane foam.

BASE / 4 star swivel base in cast aluminium.

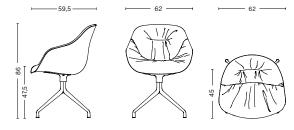
With standard gliders / felt gliders optional.

TEST / EN16139_L2 UK

BASE



FABRIC GROUPS



W62 x D59,5 x H86 cm Seat height 47,5 cm, Seat depth 45 cm

MATERIALS

SHELL / 10 mm injection moulded polypropylene with 10% glass fibre. Full upholstered.

FOAM / 15 mm cut foam, 15 mm super soft cut foam and 40 mm wadding.

BASE / 4 star swivel base in cast aluminium.

With standard gliders / felt gliders optional.

TEST / EN16139_L2 UK

BASE





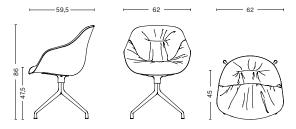
BLACK POWDER COATED ALUMINIUM

POLISHED ALUMINIUM

FABRIC GROUP







W62 x D59,5 x H86 cm Seat height 47,5 cm, Seat depth 45 cm

MATERIALS

SHELL / 10 mm injection moulded polypropylene with 10% glass fibre. Full upholstered.

FOAM / 15 mm cut foam, 15 mm super soft cut foam and 40 mm wadding.

BASE / 4 star swivel base in cast aluminium.

With standard gliders / felt gliders optional.

TEST / EN16139_L2 UK

BASE



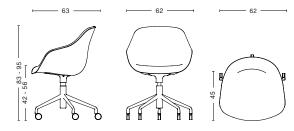




POLISHED ALUMINIUM







W62 x D63 x H83-95 cm Seat height 42-56 cm, Seat depth 45 cm

MATERIALS

SHELL / 10 mm injection moulded polypropylene with 10% glass fibre. Full upholstered. FOAM / 20-50 mm moulded polyurethane foam. BASE / 5 star swivel base in cast aluminium with soft wheels and gaslift.

TEST / Will be tested

BASE

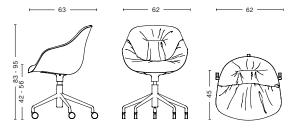






POLISHED ALUMINIUM

FABRIC GROUPS



W62 x D63 x H83-95 cm Seat height 42-56 cm, Seat depth 45 cm

MATERIALS

SHELL / 10 mm injection moulded polypropylene with 10% glass fibre. Full upholstered.

FOAM / 15 mm cut foam, 15 mm super soft cut foam and 40 mm wadding.

BASE / 5 star swivel base in cast aluminium with soft wheels and gaslift.

TEST / Will be tested

BASE





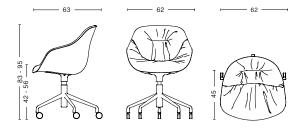
BLACK POWDER COATED ALUMINIUM

POLISHED ALUMINIUM

FABRIC GROUPS







W62 x D63 x H83-95 cm Seat height 42-56 cm, Seat depth 45 cm

MATERIALS

SHELL / 10 mm injection moulded polypropylene with 10% glass fibre. Full upholstered. FOAM / 15 mm cut foam, 15 mm super soft cut foam and 40 mm wadding. $\ensuremath{\mathsf{BASE}}\xspace / 5$ star swivel base in cast aluminium with soft wheels and gaslift. TEST / Will be tested

BASE







COATED ALUMINIUM

ALUMINIUM

BACK / FRONT



BACK / FRONT



45 46

Please use below link to download images of the AAC 100 series.

<u>Imagebank</u>

Please use below link for order placement and further information.

HAYb2b.com



