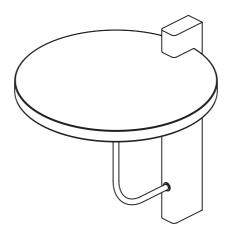
## Corbel Shelf by Krøyer-Sætter-Lassen





## Congratulations

Congratulations on your shelf designed by Krøyer-Sætter-Lassen. We hope you will enjoy using this product and follow these instructions to ensure correct installation. These instructions are provided for your safety. It is important that the instructions are read carefully and completely before assembling.

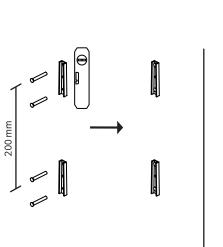
## ATTENTION!

Use screws and wall plugs that are suitable for the walls in your home. If you are uncertain as to which types of screws/wall plugs to use, you should ask your DIY store.

If the Corbel Shelf is mounted according to the assembly instruction, and the recommendations of screws and wall plugs, it can handle **up to 5 kg.** 

Care and maintenance

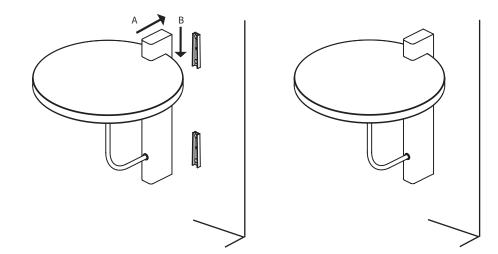
Please see care instructions on <u>www.menuspace.com</u>



3

1

4



2